This presentation has been modified to illustrate the topics that were discussed at the meeting. This presentation is intended to supplement discussion of board items and is not the approved agenda, staff report, or meeting minutes.





<u>ATTENTION AUDIENCE</u>

- Tonight's meeting contains two meetings: Monthly Board Meeting and the Annual Landowner Meeting
- Please make sure you <u>sign in</u> at the table.
- The Monthly Board Meeting will be conducted only to approve the warrant list
- Landowner's will be given an opportunity to comment and ask questions after each of the Annual Reports given by staff
- ❖ If you would like to comment on Item 7, General Discussion, PLEASE FILL OUT A COMMENT CARD.
- Depending on the number of comment cards received, will determine the amount of time you are allowed speak.
 The Chairperson will determine the time allowed to speak.
- At 8:40 pm, the meeting will end. We must be out of the space at 9:00 pm
- Thank you for your patience!





Board of Supervisors Monthly Meeting

September 15, 2016

Agenda

- 1. Call to Order
- 2. Pledge of Allegiance
- 3. Consent Agenda
 - a) Approval of Warrant List
- 4. Adjourn

















Annual Landowner's Meeting

September 15, 2016

Agenda

- 1. Call to Order
- 2. Election of Officers for the Meeting
 - a) Chairman
 - b) Secretary
- 3. Approval of Minutes of 2015 Annual Meeting
- 4. Election of Supervisors
 - a) Nominations
 - b) Motion to Close Nominations
 - c) Voting for Candidates and Closing of Balloting



5. Annual Reports

- a) Treasurer's Report
- b) Engineer's Report
- c) Manager of Operations Report



Annual Treasurer's Report



Presented by Chuck Haas, Treasurer



SIRWCD Background Information

- Uses Assessments to Finance it's Programs
- Contains Approx. 12,500 acres with 11,089 acres being assessed
- Created Under Chapter 298 FS and Chapter 2001-313 Laws of Florida
- Maintains Water Control and Road Maintenance for Jupiter Farms, Egret Landing, and Jupiter Park of Commerce
- Maintains Water Control and Road and Park Maintenance for Palm Beach Country Estates (PBCE)



SIRWCD Complies with:

- Section 11.45 and Chapter 218, FS prescribing a Uniform Chart of Accounts and Uniform Fiscal Year
- With the Florida Auditor General by filing an Annual Audited Financial Statement (Chapter 218.39, FS)
- With the Florida Department of Financial Services by filing an Annual Financial Report
- Filing a Public Depositor Annual Report to the Florida Chief Financial Officer

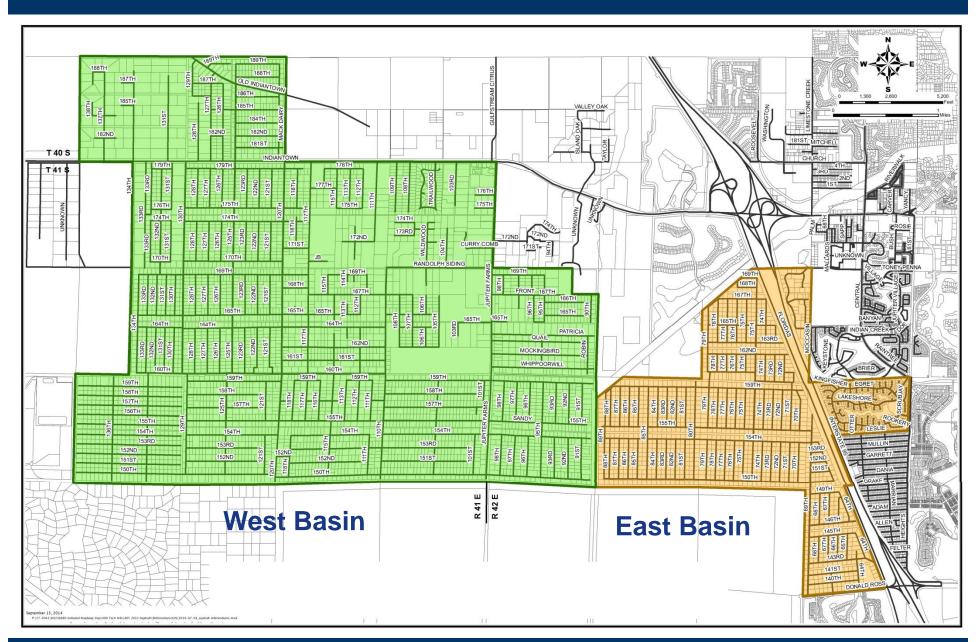


SIRWCD Complies with: (cont.)

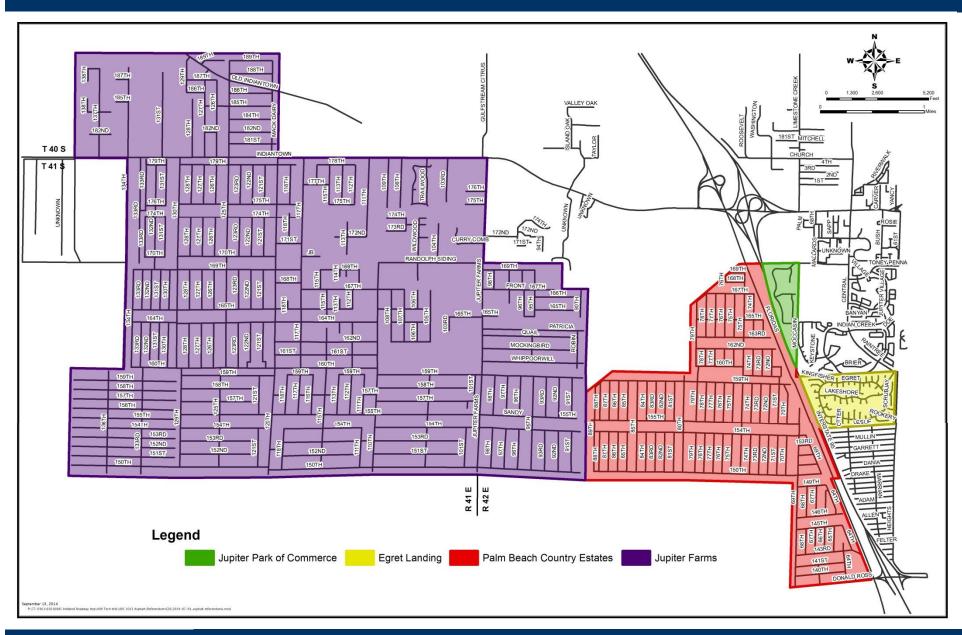
- The Local Governmental Entity ..Financial Emergencies Act (Chapter 218, FS)
- The Uniform Special District Accountability Act (Chapter 189, FS)
- Chapter 197, Florida Statutes Tax Collections, Sales, and Liens



Water Control



Road and Park Maintenance



Combined Statement of Revenues, Expenditures and Changes in Fund Balances for Fiscal Year Ending September 30, 2015

Total revenues	\$ 5,175,332
Total other financing sources	201,550
Total revenues and other financing sources	5,376,882
Total expenditures	5,662,484
Deficiency of revenues and other financing sources under expenditures	(285,602)
Fund balances, beginning of year	3,612,453
Fund balances, September 30, 2015	\$ 3,326,851

South Indian Rive Water Control District

Combined Statement of Revenues, Expenditures and Changes in Fund Balances for Fiscal Year Ending September 30, 2015

Revenues Detailed

Revenues:	
Assessments	\$ 5,063,071
Charges for services	340
Reimbursement of connections fees	85,335
Investment income	8,276
Miscellaneous	 18,310
Total revenues	5,175,332
Other financing sources (uses):	
Transfers (net)	 201,550
Total other financing sources	 201,550
Total revenues and other financing sources	\$ 5,376,882

South Indian Rive

Combined Statement of Revenues, Expenditures and Changes in Fund Balances for Fiscal Year Ending September 30, 2015

Expenditures Detailed

Expenditures:	
Current:	
Water control	1,129,877
Road maintenance	939,918
Park maintenance	10,588
Capital outlay	
Water control	281,364
Road improvements	211,435
Park improvements	289,430
Debt service:	
Principal retirement	1,688,298
Interest	1,023,490
Total expenditures	5,662,484



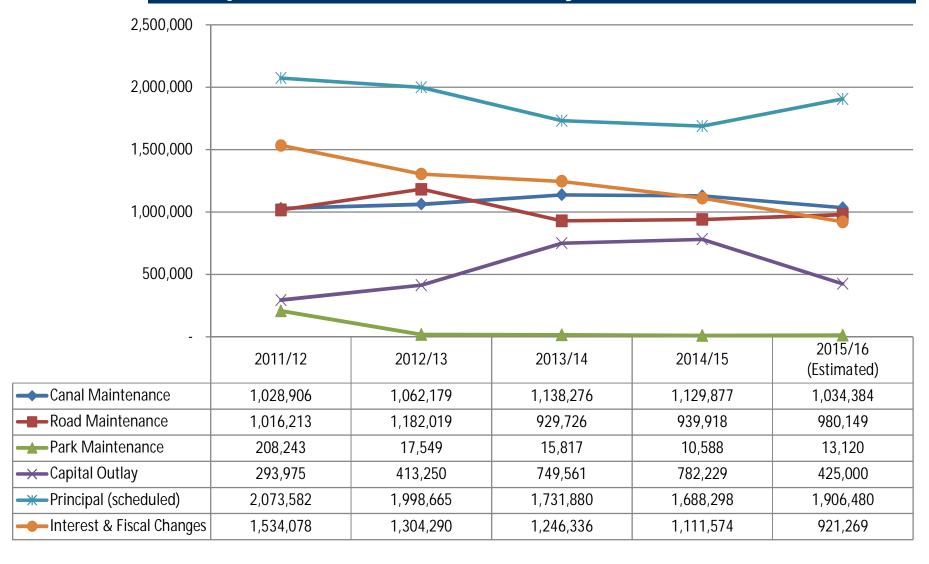
Combined Statement of Revenues, Expenditures and Changes in Fund Balances for Fiscal Year Ending September 30, 2015

Fund Balance Detailed

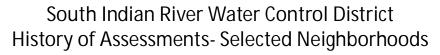
<u> </u>	
Total revenues	\$ 5,175,332
Total other financing sources	201,550
Total revenues and other financing sources	5,376,882
Total expenditures	5,662,484
Deficiency of revenues and other financing	(285,602)
sources under expenditures	
Fund balances, beginning of year	 3,612,453
Fund balances, September 30, 2015	\$ 3,326,851
Restricted for debt service	1,063,490
Restricted for future construction	470,624
Committed for renewal and replacement	238,843
Assigned for subsequentt year operations	1,553,894
Total fund balances	\$ 3,326,851

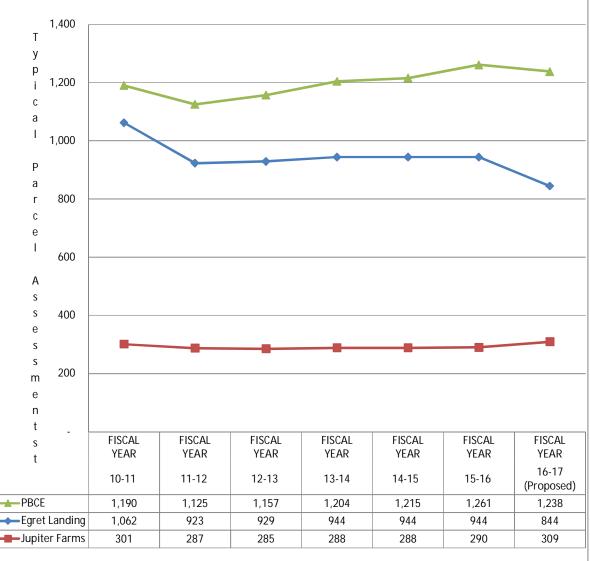


Expenditure History



History of Assessments-Selected Areas







Public Comment or Questions





Annual Engineer's Report



Presented by Amy Eason, PE District Engineer





District Engineer's Statement

- ❖ To the best of my knowledge and belief, the District is in compliance with all regulatory requirements that affect works of the District and their operation.
- ❖ The works of the District continue to be operated and maintained in a manner that achieves the available level of service.
- The annual report of the Operations Manager has been included as an appendix to the 2016 written report.





2016 Annual Report

- Capital Improvements
- Resource Regulations
- Intergovernmental Coordination
- Operations & Maintenance

A=COM

September 15, 2016

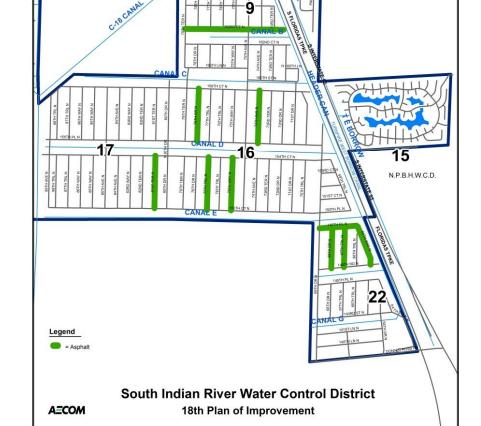
South Indian River Water Control District
District Engineer's
Annual Report





Capital Improvements 18th Plan of Improvements

- Approximately 3.8 miles
- Approximately 166 assessable lots
- ❖ Total Estimated Construction Costs = \$1,463,000
- Estimate Financing = \$1,150 per year for 10 years
- Payout per lot \$8,813
- Contract Awarded to Hardrives (\$1,337,841.95)
- Anticipated Start Date = October 1, 2016





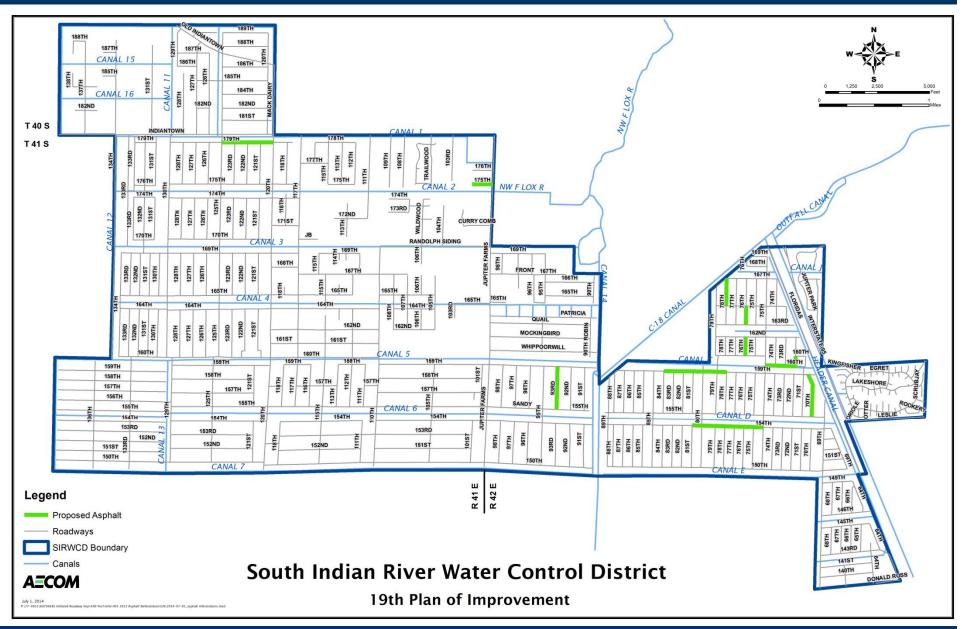
Capital Improvements Proposed 19th Plan of Improvements

- ❖ 70th Trail N. between 155th Place N. and 159nd Court N.
- ❖ 76th Trail N. between 160th Lane N. and 162nd Court N.
- ❖ 76th Trail N. between 163rd Court N. and 165th Street N.
- ❖ 78th Drive N. between 165th Street N. and 167th Court N.
- 93rd Lane N. between 155th N. and 159th Court N.
- ❖ 154thCourt N. between 75th Ave. and 81st Court N.
- 159th Court N. between 78th Terrace N. to 84th Avenue N.
- ❖ 160th Street N. between 75th Ave. N. and 72th Drive N. and 75th Ave. and 72nd Drive N. from 160th Street N. to 160th Lane N.
- ❖ 175th Road N. between Jupiter Farms Road and West End
- ❖ 179th Court N. between Mellen Lane N. and Alexander Run





Proposed 19th Plan of Improvements



Capital Improvements Propose 19th Plan of Improvements

- Approximately 3.6 miles
- Estimating \$470,000 per mile
- Approximately 152 assessable lots with 24 corner lots from a previous Plan of Improvement
- ❖ Total Estimated Construction Costs = \$1,692,000
- Estimate Financing = \$1,575 per year for 10 years
- Payout per lot \$10,317
- ❖ Anticipated Referendum Mailed to Landowners = October 17, 2016 with deadline to return ballots on December 9, 2016





Resource Regulations

- National Pollutant Discharge Elimination System (NPDES)
- Waters of the United States (WOTUS) Rule









Resource Regulations and Intergovernmental Coordination

U.S. Environmental Protection Agency (EPA)	Treasure Coast Regional Planning Council
U.S. Army Corps of Engineers (USACE)	Seacoast Utility Authority
Florida Fish & Wildlife Conservation Commission	Loxahatchee River Management Coordinating Council
Florida Department of Environmental Protection (FDEP)	Loxahatchee River Ecosystem Management Area
Florida Department of Community Affairs	Jupiter Inlet District
Florida Department of Transportation (FDOT)	Indian Trail Improvement District
South Florida Water Management District (SFWMD)	City of Palm Beach Gardens
Loxahatchee River Environmental Control District	Martin County
Palm Beach County	U.S. Geological Survey (USGS)
Town of Jupiter	City of West Palm Beach
Northern Palm Beach County Improvement District (NPBCID)	U.S. Fish & Wildlife Service
Solid Waste Authority of Palm Beach County (SWA)	Numerous Citizen Interest Groups and Committees





Intergovernmental Coordination

- Loxahatchee River Management Coordinating Council (LRMCC)
- Loxahatchee River Preservation Initiative (LRPI)
- South Florida Water Management District (SFWMD) Everglades Restoration Strategies
- Loxahatchee River Watershed Restoration Project





Operation & Maintenance

- SIRWCD continuously maintains over 60 miles of canal and 189 miles of roadway
- On-going swale maintenance program allows Operations Manager & Engineer to identify areas to be improved for conveyance and storage







AECOM

Operation & Maintenance

- 128th Trail N. Drainage Improvement Project
- Culvert Replacement Program
- Culvert Installation in Canal 6 and Canal 8
- Reese Bridge





Operation & Maintenance Facility Improvements

128th Trail N. Drainage Improvement Project

- Cleared ancillary ditches
- Replaced failing cross drains
- Installing roadside swales
- Working with landowners on driveway culverts









Operation & Maintenance Facility Improvements Culvert Replacement Program

- Aging Driveway Culverts
- Culverts are the landowner's responsibility
- Inspection
- Working with landowners on replacement









AECOM

Operation & Maintenance Facility Improvements

Culvert Installation in Canal 6 and 8

- ❖ Canal 6 72" CMP
- ❖ Canal 8 48" CMP
- Estimated Construction = \$78,000









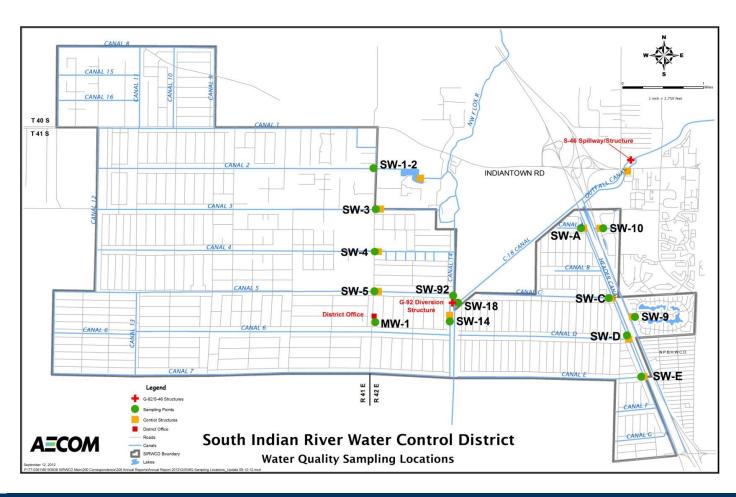
Operation & Maintenance Facility Improvements Reese Bridge

- Owned by SFWMD
- SIRWCD to take over Operation and Maintenance
- Equipment Access for Palm Beach Country Estates
- Transfer Permit to SIRWCD
- Restore bridge
- **❖** Approx. cost = \$53,566
- Construction Completed = August 2016





Operation & Maintenance Water Quality Sampling





Operation & Maintenance 2015-2016 Rainfall

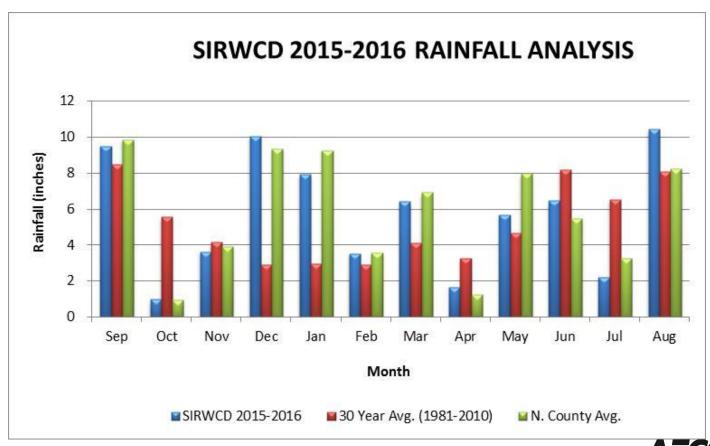
- ❖ Average annual rainfall for SIRWCD = 65 inches
- Cumulative Rainfall = approximately 68 inches







Operation & Maintenance 2015-2016 Rainfall







Operation & Maintenance Level of Service

Design Storms

- < 10 year, 1-day</p>
- > 10 year, 1-day
- 100 year, 3 day

Dry House Pad

Road Storage

Swale Storage





Public Comment or Questions







Annual Manager of Operations Report



Presented by Mike Dillon Manager of Operations





Roadway Maintenance





Drainage





THEN-1940s

NOW - 2016



Culvert Replacement Program









Public Comment or Questions





6. Compensation of Supervisors

Current Compensation

The landowners of the District have authorized the Board members to be reimbursed at the rate of \$50.00 per day to a maximum of \$550 per month.





7. General Discussion





8. Adjourn



